# **USER MANUAL**

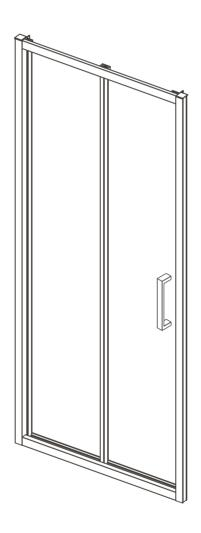


Thank you for choosing Better Bathrooms.

Please read this manual before installing your product and keep for future reference.



BIFOLD DOOR BeBa\_26010/BeBa\_26011/BeBa\_26012



- Multi person assembly
- We always recommend using professional tradespeople to install your product

V1\_26.11.2020

1

#### Congratulations on your purchase

And welcome to our growing gang of savvy shoppers

We're on a mission to bring you extraordinary bathroom products, for less. From modern to traditional style ceramics, plus the gorgeous fixtures, fittings and furniture to match. So, you can fall in love with your space every single day.

As one of the UK's largest independent bathroom stores, we've received countless awards; including the National Business Awards UK, the Digital Entrepreneur Awards and being placed on The Sunday Times Fast Track 100.

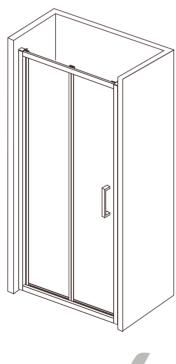
We hope your new product exceeds your highest expectations. However, if you experience any problems, please:

•call our friendly UK call centre on **03303903062** (9am-7pm Monday to Friday, or 10am-4pm Saturday and Sunday), or

•send us a message via customerservices@buyitdirect.co.uk

#### Important information

- •Please read these instructions thoroughly and retain for future reference
- •Always check walls prior to drilling for pipes and cables

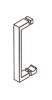
















[01]ex1

[04]x2

[09]x1

[14]ax1

[14]bx1



[15]x2



[16]x6



[17]x6



[19]x3







To assemble your product (Tools not provided).

















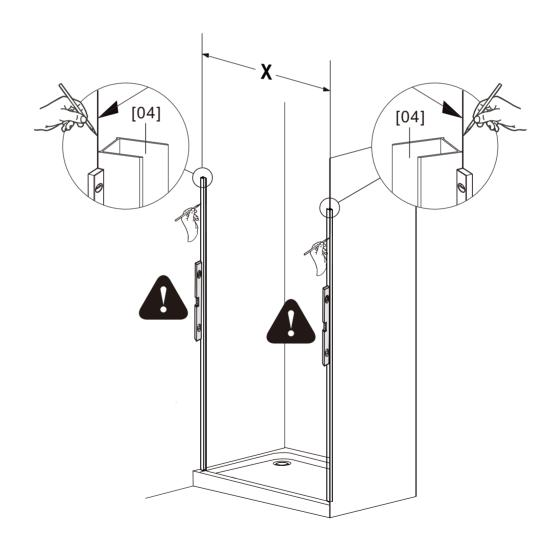


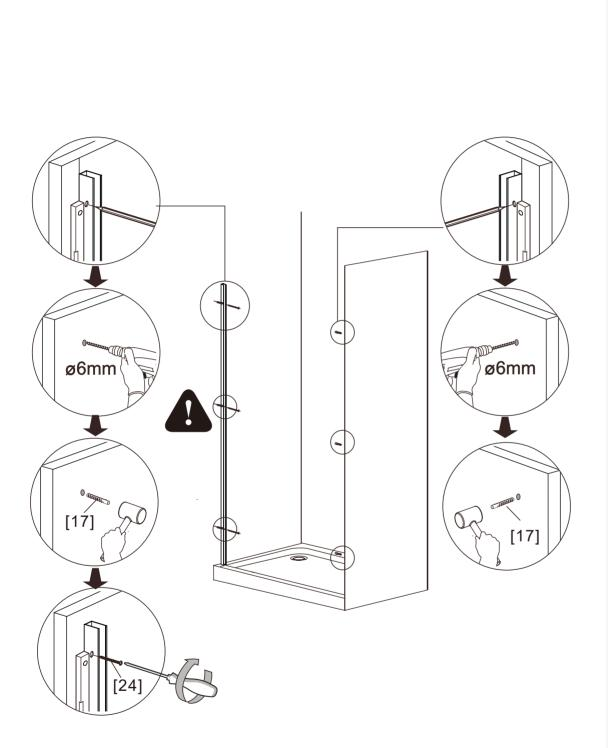




[04]x2

	X
760mm	735-775mm
800mm	775-815mm
900mm	875-915mm







[04]x1



[17]x6

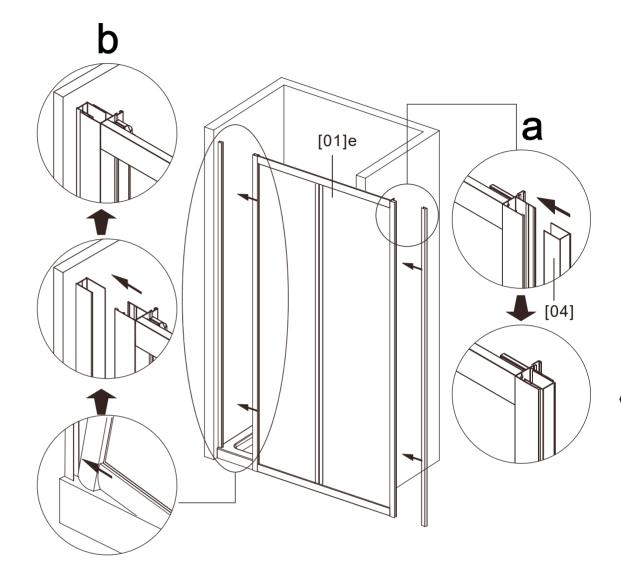


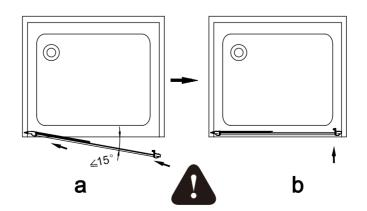




[01]ex1





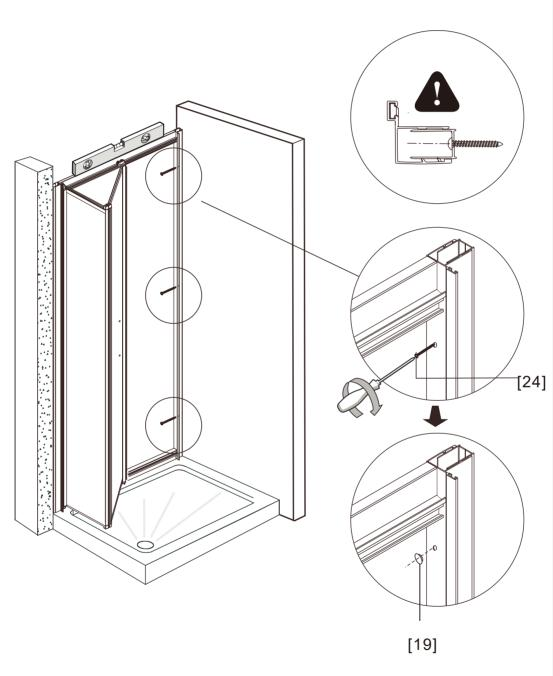








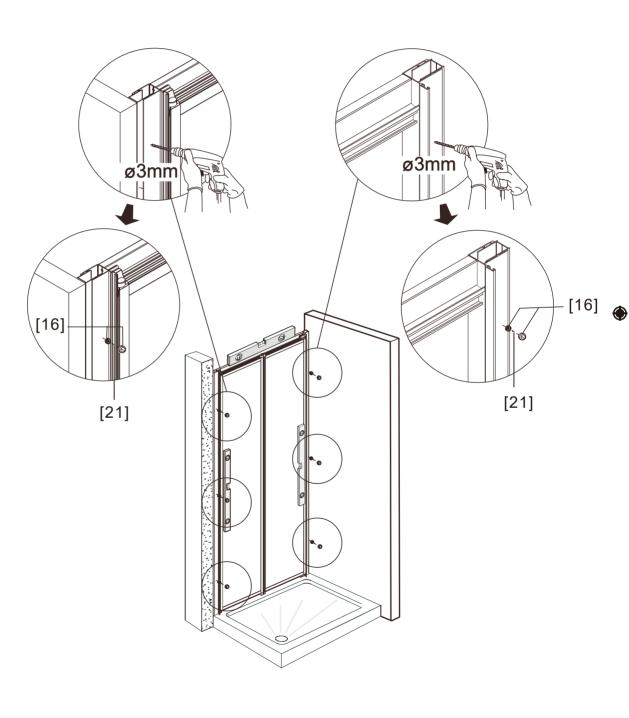
[19]x3

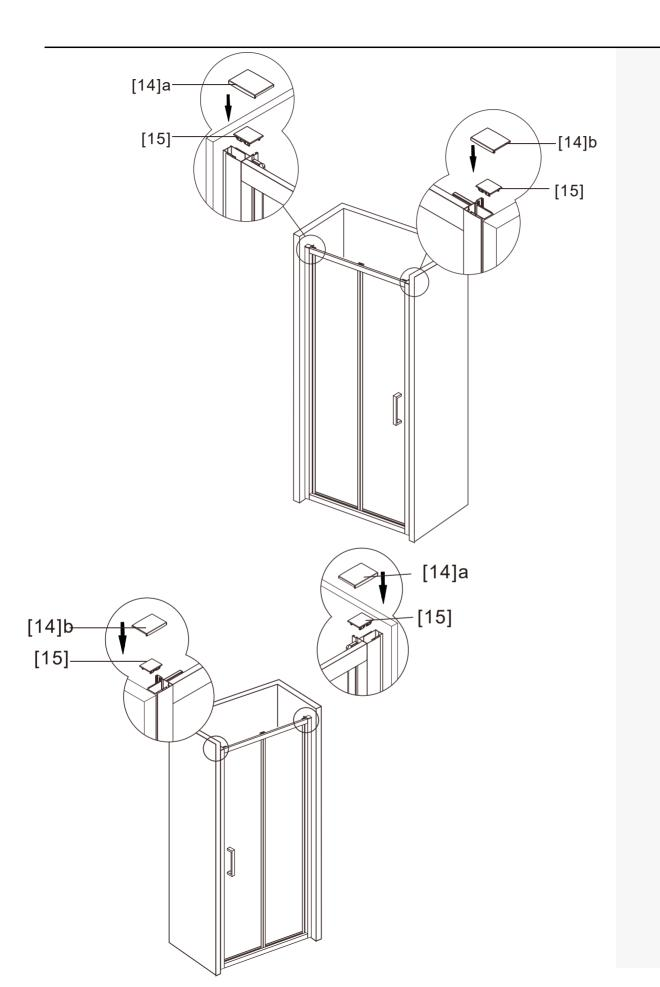




[16]x6

(St4x10mm) (\$(21]x6







[14]ax1

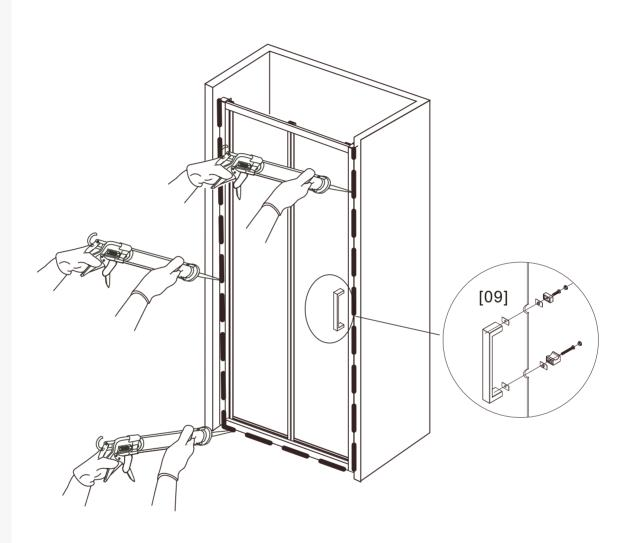


[14]bx1



[15]x2







## **Maintenance**

Regularly check moving parts such as rollers and hinges to ensure they are secure and adjusted correctly. Tighten and adjust where required. Also check all sealed joints to ensure seal has not deteriorated. Re-seal if required.

# **Cleaning**

To maintain the surface of your product, wipe with a clean damp cloth and wipe dry, do not use any abrasive cleaning agents or materials. If any harsh chemicals come into contact with the surface of the product, rinse and wipe clean immediately.

### For more information

- · visit betterbathrooms.com
- · email customerservices@buyitdirect.co.uk
- call 03303903062
- write to Trident Business Park, Neptune Way, Huddersfield, HD2 1UA



Part of the BuyltDirect Group

